

# **LOCTITE**®

October 2022

## PRODUCT DESCRIPTION

LOCTITE<sup>®</sup> 675 provides the following product characteristics:

Technology	Acrylic		
Chemical Type	Dimethacrylate ester		
Appearance (uncured)	Green liquid		
Fluorescence	Positive under UV light		
Components	One component - requires no mixing		
Viscosity	Low		
Cure	Anaerobic		
Secondary Cure	Activator		
Application	Retaining		
Strength	High		

LOCTITE® 675 is designed for the bonding of cylindrical fitting parts. The product cures when confined in the absence of air between close fitting metal surfaces and prevents loosening and leakage from shock and vibration. Typical applications include filling inner voids in close fitting press fits, keyways, and splines; mounting bearings and bushings, and making press fits even stronger.

## Mil-R-46082B

LOCTITE® 675 is tested to the lot requirements of Military Specification Mil-R-46082B. Note: This is a regional approval. Please contact your local Technical Service Center for more information and clarification.

# **ASTM D5363**

Each lot of adhesive produced in North America is tested to the general requirements defined in paragraphs 5.1.1 and 5.1.2 and to the Detail Requirements defined in section 5.2.

# TYPICAL PROPERTIES OF UNCURED MATERIAL

Flash Point - See SDS >93 Viscosity @ 25°C, mPa·s (cP):

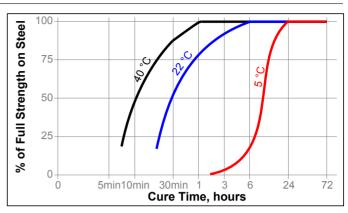
Brookfield RVT:

Spindle 1 @ 50 rpm 100 to 150 **Toxicity** 

## **TYPICAL CURING PERFORMANCE**

# **Cure Speed vs. Temperature**

The rate of cure will depend on the temperature. The graph below shows the breakaway strength developed with time at different temperatures on steel pins and collars and tested according to ISO 10123.



# TYPICAL PROPERTIES OF CURED MATERIAL

## **Physical Properties:**

Coefficient of Thermal Expansion, 75×10<sup>-6</sup> ISO 11359-2, K-1

## TYPICAL PERFORMANCE OF CURED MATERIAL

After 24 hours @ 22°C

## Adhesive Properties:

Lap Shear Strength, DIN 54452, N/mm2:

Steel pins and collars ≥15.8

Compressive Shear, N/mm2:

≥15.8<sup>LMS</sup> Steel pins and collars

# TYPICAL ENVIRONMENTAL RESISTANCE

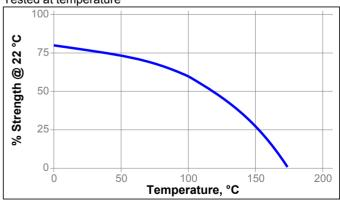
Cured 1 week @ 22°C.

# **Adhesive Properties:**

Lap Shear Strength, ASTM D 4562, N/mm2: Steel pins and collars

# **Hot Strength**

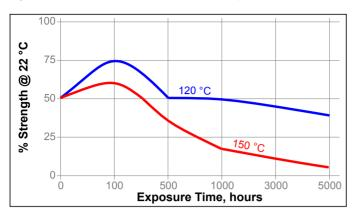
Tested at temperature





#### **Heat Aging**

Aged at temperature indicated and tested @ 23 °C



## Chemical/Solvent Resistance

Aged under conditions indicated and tested @ °C

Environment		% of initial strength	
	°C	720 h	
Water	22	56	
Toluene	22	83	
SAE 10W Oil	22	100	
Mil. oil type #6	22	100	
Aircraft fuel (JP-4)	22	100	
Aircraft fuel (JP-5)	22	100	
Air reference	22	100	

#### **GENERAL INFORMATION**

This product is not recommended for use in pure oxygen and/or oxygen rich systems and should not be selected as a sealant for chlorine or other strong oxidizing materials.

For safe handling information on this product, consult the Safety Data Sheet (SDS).

Where aqueous washing systems are used to clean the surfaces before bonding, it is important to check for compatibility of the washing solution with the adhesive. In some cases these aqueous washes can affect the cure and performance of the adhesive.

This product is not normally recommended for use on plastics (particularly thermoplastic materials where stress cracking of the plastic could result). Users are recommended to confirm compatibility of the product with such substrates.

## Directions for use

Determine if the substrates to be bonded are made from an active or an inactive material. LOCTITE® 675 will react faster with active metals. While inactive metals will require the use of an Activator to obtain maximum strength and cure speed at room temperature. If the metal is unknown, we recommend to use Activator 7471™.

**Active Metals** 

Steel Copper **Brass** Manganese Bronze

**Inactive Metals** 

Stainless Steel Nickel Zinc Cadmium Pure Aluminum Titanium Aluminum Alloy Bright Platings **Anodized Surface** 

## For Assembly

- 1. For best results, clean all surfaces (external and internal) with a LOCTITE® cleaning solvent and allow to dry.
- 2. For Slip Fitted Assemblies, apply adhesive around the leading edge of the pin and the inside of the collar and use a rotating motion during assembly to ensure good coverage.
- 3. For Press Fitted Assemblies. apply thoroughly to both bond surfaces and assemble at high press on rates.
- 4. For Shrink Fitted Assemblies the adhesive should be coated onto the pin, the collar should then be heated to create sufficient clearance for free assembly.
- 5. Parts should not be disturbed until sufficient handling strength is achieved.

## For Disassembly

1. Apply localized heat to the assembly to approximately 250 °C. Disassemble while hot.

#### Clean-up

1. Cured product can be removed with a combination of soaking in a LOCTITE<sup>®</sup> solvent and mechanical abrasion such as a wire brush.

## Loctite Material Specification<sup>LMS</sup>

LMS dated , . Test reports for each batch are available for the indicated properties. LMS test reports include selected QC test parameters considered appropriate to specifications for customer use. Additionally, comprehensive controls are in place to assure product quality and consistency. Special customer specification requirements may be coordinated through Henkel Quality.

## Storage

Store product in the unopened container in a dry location. Storage information may be indicated on the product container labeling.

**Products** shall be maintained at between 8°C to 28°C unless otherwise labeled, or, specified. Storage, at temperatures below 8°C, or, greater than 28°C, is not recommended. Temperatures below 8°C and above 28°C can adversely affect product properties Material removed from containers may be contaminated during use. Do not return product to the original container. Henkel Corporation cannot assume responsibility for product which has been contaminated or stored under conditions other than those previously indicated. If additional information is required, please contact your local Henkel representative.

## Conversions

 $(^{\circ}C \times 1.8) + 32 = ^{\circ}F$  $kV/mm \times 25.4 = V/mil$ mm / 25.4 = inches  $\mu$ m / 25.4 = mil  $N \times 0.225 = Ib$  $N/mm \times 5.71 = lb/in$  $N/mm^2 \times 145 = psi$  $MPa \times 145 = psi$  $N \cdot m \times 8.851 = lb \cdot in$  $N \cdot m \times 0.738 = Ib \cdot ft$  $N \cdot mm \times 0.142 = oz \cdot in$ mPa·s = cP



#### Note

The data contained herein are furnished for information only and are believed to be reliable. We cannot assume responsibility for the results obtained by others over whose methods we have no control. It is the user's responsibility to determine suitability for the user's purpose of any production methods mentioned herein and to adopt such precautions as may be advisable for the protection of property and of persons against any hazards that may be involved in the handling and use thereof. In light of the foregoing, Henkel Corporation specifically disclaims all warranties expressed or implied, including warranties of merchantability or fitness for a particular purpose, arising from sale or use of Henkel Corporation's products. Henkel Corporation specifically disclaims any liability for consequential or incidental damages of any kind, including lost profits. The discussion herein of various processes or compositions is not to be interpreted as representation that they are free from domination of patents owned by others or as a license under any Henkel Corporation patents that may cover such processes or compositions. We recommend that each prospective user test his proposed application before repetitive use, using this data as a guide. This product may be covered by one or more United States or foreign patents or patent applications.

## Trademark usage

Except as otherwise noted, all trademarks in this document are trademarks of Henkel Corporation in the U.S. and elsewhere. <sup>®</sup> denotes a trademark registered in the U.S. Patent and Trademark Office.

Reference 0.4

